

# Agenda of Special Session November 10, 2020 The Board of Trustees Wichita Falls Independent School District

In Compliance with the Texas Government Code, Chapter 551, Subchapter C, the Board of Trustees of the Wichita Falls Independent School District will meet for a Special Session at 12:00 PM, on November 10, 2020, in the Board Room at the Education Center, 1104 Broad St, Wichita Falls, TX 76301.

The subjects to be discussed, considered, or upon which any formal action may be taken are as listed below.

Pursuant to the Governor Abbott's Temporary Suspension of Open Meetings Laws issued on March 16, 2020, and consistent with new state and local mandates on public health and social distancing, this Meeting of the Wichita Falls ISD Board of Trustees may be conducted via Google Meet, which will will be available online at http://wichitafallsisdtx.swagit.com/live. A quorum of the Board of Trustees may not be physically present at one location.

I. CALL TO ORDER AND OPENING STATEMENT	
II. INVOCATION	
III. PUBLIC COMMENT	
IV. SUPERINTENDENT'S REPORT	
V. FINANCIAL SERVICES	
A. Audited Financial Report for Fiscal Year Ended June 30, 2020	3
B. Financial Reports as of September 30, 2020	4
C. Budget Amendments	20
VI. ADMINISTRATIVE SERVICES	
A. Texas Education Agency Waiver Application for Expedited and General State Waiver for Staff Development	25
VII. INSTRUCTIONAL SERVICES	
A. Texas Education Waiver Application for Alternate District-Selected Seventh Grade Reading Instrument	26
B. Instructional Materials Adoption Committee for Pre-K Systems	31
C. District Improvement Plan: 2020-2021 Board Goals and Performance Objectives	33
VIII. BOARD MATTERS	
A. Minutes	34
B. Bond 2020	
C. Board Officer Election Procedures	
D. Closed Session Pursuant to Texas Government Code 551.074:	
<ol> <li>Personnel Matters Including the Appointment, Evaluation, Reassignment, Duties, Discipline, Dismissal and/or Compensation of Individual District Employees</li> </ol>	
IX. HUMAN RESOURCES	
A. Personnel Report	45
B. Applicant Pool	46
X. ADJOURNMENT	

If, during the course of the meeting, discussion of any item on the agenda should be held in a closed meeting, the Board will conduct a closed meeting in accordance with the Texas Open Meetings Act, Government Code, Chapter 551, Subchapters D and E. Before any closed meeting is convened, the presiding officer will publicly identify the section or sections of the Act authorizing the closed meeting. All final votes, actions, or decisions will be taken in open meeting.

The notice for this meeting was posted in compliance with the Texas Open Meetings Act on Friday, November 6, 2020 at 2:30 pm.

For the Board of Trustees

# WICHITA FALLS ISD BOARD OF TRUSTEES November 10, 2020

Agenda Item:	Audited Financial Report for Fiscal Year Ended June 30, 2020
Administrator Responsible:	Tim Sherrod, Chief Financial Officer
Attachments:	None
X Action Needed	Future ActionPresentationReport

# Administrative Recommendation:

That the Wichita Falls Independent School District Board of Trustees approve the Annual Financial Report for the fiscal year ended June 30, 2020 which has been prepared by Weaver and Tidwell, L.L.P., Certified Public Accountants and Advisors, as submitted by Tim Sherrod, Chief Financial Officer, and as recommended by Michael S. Kuhrt, Superintendent of Schools.

## Explanation:

Section 44.008 of the Texas Education Code requires school districts to have an annual, independent audit that is performed by a (CPA) firm that has a current valid license issued by the Texas State Board of Public Accountancy; The auditor's annual financial audit report is due 150 days after the end of the fiscal year. A copy of the Annual Financial Report prepared by Weaver and Tidwell, L.L.P., Certified Public Accountants and Advisors for the fiscal year ended June 30, 2020, has been provided to the Board. The District has received an unmodified opinion from the auditors.

# WICHITA FALLS ISD BOARD OF TRUSTEES November 10, 2020

Agenda Item:	Financial Reports as of September 30, 2020
Administrator Responsible:	Tim Sherrod, Chief Financial Officer
Attachments:	Financials
Action Needed	<u>K</u> Future Action Presentation Report

## Administrative Recommendation:

That the Wichita Falls Independent School District Board of Trustees approves the attached yearto-date financial reports and investment reports as submitted by Tim Sherrod, Chief Financial Officer, and is recommended by Michael S. Kuhrt, Superintendent of Schools.

## Explanation:

The following attachments report the revenue and expenditure position through September 30, 2020 for all funds. The budget balance amounts for the prior fiscal year column and for the twoyear average column reflect the current budget balances for that period. The current year column is reported as of the approved budget.

The "Year-to-Date Revenues & Expenses Comparison" report details the components of revenue and functional expenditures for the General Fund, Food Service, and Debt Service Fund and provides a comparison to the same month for 2019-2020.

For the General Fund, the Year-to-Date Budget vs. Actual shows the prior year actual, current budget, actual revenue and expenditures to date with the remaining amount left in each category. The prior year actual is provided for comparison to the current budget.

The attached financial reports represent three months of operations, 25% of the fiscal year. As of September 30, of last year, the district had collected 14.49% of projected revenues, as compared to 13.21% for 2020-2021. Expenditures for 2020-2021 were 24% of budget, as compared to 23.84% for 2019-2020.

**For the General Fund** revenues were 13.97% last year as compared to 13.08% this year. Expenditures were 22.55% last year as compared to 24.10% this year.

**For the Food Service Fund** revenues were 17.90% last year as compared to 12.95% this year. Expenditures were 28.09% last year as compared to 20.80% this year.

**For the Debt Service Fund** revenues were 1.29% last year as compared to 1.22% this year. Expenditures were 19.43% last year as compared to 18.03% this year.

### Investments:

Tim Sherrod, Chief Financial Officer, hereby certifies that the following Investment Report represents the investment position of the school district as of the noted date in compliance with the Board approved Investment Policy, the Public Funds Investment Act (Texas Government Code 2256), and, Generally Accepted Accounting Principles (GAAP).

#### WICHITA FALLS INDEPENDENT SCHOOL DISTRICT FINANCIAL SUMMARY SEPTEMBER 30, 2020

	FINAL BUDGET	CURRENT BUDGET	2019-2020 ACTUAL YEAR TO DATE	% OF CURRENT BUDGET		CURRENT BUDGET	2020-2021 ACTUAL YEAR TO DATE	% OF CURRENT BUDGET
REVENUE:								
GNL. OPERATING	\$133,911,145	\$130,464,456	\$18,143,561	13.91%		\$415,000	\$502	0.12%
ATHLETICS	\$390,000	\$390,000	\$75,988	19.48%		\$128,998,596	\$16,886,867	13.09%
General Fund	\$134,301,145	\$130,854,456	\$18,219,549	13.92%		\$129,413,596	\$16,887,369	13.05%
SP. EDUCATION	\$0	\$3,143,614	\$908,522	28.90%		\$3,892,938	\$525,594	13.50%
VOCATIONAL	\$0	\$162,638	\$26,938	16.56%		\$208,632	\$26,107	12.51%
CONS. APPLIC.	\$4,447,058	\$4,840,149	\$521,775	10.78%		\$6,752,029	\$621,530	9.21%
OTHER SP. REV.	\$720,161	\$1,143,335	\$1,445,319	126.41%		\$3,422,294	\$1,968,442	57.52%
Special Revenues	\$5,167,219	\$9,289,736	\$2,902,554	31.24%		\$14,275,893	\$3,141,673	22.01%
FOOD SERVICE	\$8,288,051	\$8,288,051	\$1,483,846	17.90%		\$8,437,408	\$1,092,659	12.95%
INT & SINKING	\$8,381,857	\$8,381,857	\$108,110	1.29%		\$8,548,450	\$104,493	1.22%
CONSTRUCTION FUND	\$0	\$0	\$1,211	0.00%		\$0	\$0	0.00%
INTERNAL SERVICE	\$4,764	\$4,764	\$3,130	65.70%		\$5,762	\$251	4.36%
TOTAL REVENUE	\$156,143,036	\$156,818,864	\$22,718,400	14.49%	_	\$160,681,109	\$21,226,445	13.21%
EXPENDITURES:								
GNL. OPERATING	\$133,000,395	\$129,553,706	\$29,214,576	22.55%		\$132,740,106	\$32,027,829	24.13%
ATHLETICS	\$1,300,750	\$1,300,750	\$29,214,576 \$258,126	22.55% 19.84%		\$1,423,950	52,027,829 \$258,784	24.13% 18.17%
General Fund	\$134,301,145	\$130,854,456	\$29,472,702	<b>22.52%</b>		\$1,423,950 \$134,164,056	\$32,286,645	<u> </u>
SP. EDUCATION	\$134,301,145 \$0	\$3,143,614	\$1,089,977	34.67%		\$3,892,938	\$862,400	24.07%
VOCATIONAL	\$0 \$0	\$162,638	\$42,682	26.24%		\$208,632	\$37,424	17.94%
CONS. APPLIC.	<del>پ</del> 0 \$4,447,058	\$4,840,149	\$940,270	19.43%		\$6,752,029	\$1,015,919	15.05%
OTHER SP. REV.	\$720,161	\$1,143,335	\$1,888,313	165.16%		\$3,422,294	\$2,257,624	65.97%
Special Revenues	\$5,167,219	\$9,289,736	\$3,961,242	<b>42.64%</b>		\$14,275,893	\$4,173,368	<u> </u>
FOOD SERVICE	\$8,036,559	\$8,036,559	\$2,203,389	27.42%		\$8,273,119	\$1,662,249	29.23%
INT & SINKING	\$8,524,500	\$8,524,500	\$1,656,500	19.43%		\$8,548,450	\$1,541,475	18.03%
CONSTRUCTION FUND	\$0,524,500 \$0	\$0,524,500 \$0	\$1,000,000 \$0	0.00%		\$0,540,450	\$0 \$0	0.00%
INTERNAL SERVICE	\$549,658	\$549,658	\$200,721	36.52%		\$557,546	\$133,896	24.02%
INTERINAL SERVICE	<i>ф</i> 049,000	<b>4049,000</b>	φ200,721	30.32%		φ557,540	\$133,090	24.02%
TOTAL EXPEND.	\$156,579,081	\$157,254,909	\$37,494,554	23.84%	_	\$165,819,064	\$39,797,632	24.00%

#### WICHITA FALLS INDEPENDENT SCHOOL DISTRICT FINANCIAL SUMMARY SEPTEMBER 30, 2020

FUND	INVESTMENTS	CHECKING ACCOUNT	9/30/2019 TOTAL CASH	INVESTMENTS	CHECKING ACCOUNT	9/30/2020 TOTAL CASH
GNL. OPERATING ATHLETICS SPECIAL REVENUES FOOD SERVICE INT & SINKING CONSTRUCTION FUND INTERNAL SERVICE PAYROLL	32,568,813 - 366,550 930,019 215,391 556,066	4,146,755 65,727 (906,915) 338,330 9,868 53,758 (1,110,896) 342,411	36,715,568 65,727 (906,915) 704,880 939,887 269,149 (554,830) 342,411	37,353,297 - 55,471 1,302,519 332 561,133 -	\$ 2,696,453 37,927.29 (1,648,211.13) 58,971.51 5,617.99 203,757.62 (1,566,581.15) 390,409.44	<pre>\$ 40,049,750 37,927.29 (1,648,211.13) 114,442.12 1,308,136.56 204,089.21 (1,005,448.04) 390,409.44</pre>
TOTAL	\$ 34,636,839	\$ 2,939,038	\$ 37,575,877	\$ 39,272,751	\$ 178,344	\$ 39,451,095

# **GENERAL FUND**

## WICHITA FALLS INDEPENDENT SCHOOL DISTRICT YEAR TO DATE REVENUES AND EXPENSES COMPARISON SEPTEMBER 2019 and SEPTEMBER 2020

3 mon	ths has passed = 25.00%			2019-2020				2020-2021			
		CURRENT	YE	AR TO DATE	YEAR TO DATE	CURRENT	YE	AR TO DATE	YEAR TO DATE		CURRENT
		BUDGET		ACTUAL	%	BUDGET		ACTUAL	%		MONTH
Reven	ues										
5700	Local Revenues	46,163,688		946,508	2.05%	\$ 47,585,779	\$	1,260,188	2.65%		216,697
5800	State Revenues	80,240,715		17,121,432	21.34%	78,958,613		15,552,601	19.70%		14,424,915
5900	Federal Revenues	3,987,053		147,548	3.70%	2,539,002		69,229	2.73%		14,557
	Total Revenues	\$ 130,391,456	\$	18,215,488	13.97%	\$ 129,083,394	\$	16,882,018	13.08%	\$	14,656,169
Expen	ses by Function										
11	Instruction	\$ 79,818,739	\$	17,098,760	21.42%	\$ 82,508,844	\$	19,783,420	23.98%		6,759,040
12	Instr. Resources/Media	1,573,944		354,429	22.52%	1,535,703		356,630	23.22%		121,917
13	Curriculum Dev. & Staff Dev	1,332,850		322,372	24.19%	1,648,717		409,834	24.86%		188,630
21	Instructional Leadership	2,930,361		642,536	21.93%	2,714,226		628,278	23.15%		217,155
23	School Leadership	7,639,546		1,838,179	24.06%	7,594,595		1,883,544	24.80%		619,165
31	Guidance, Counseling & Evaluation Svcs	4,312,390		1,015,299	23.54%	5,178,064		1,327,728	25.64%		462,979
32	Social Work Services	323,277		69,160	21.39%	325,089		100,951	31.05%		33,708
33	Health Services	1,760,894		407,716	23.15%	1,825,502		428,661	23.48%		145,685
34	Student Transportation	3,113,960		469,421	15.07%	2,622,500		366,110	13.96%		262,663
35	Food Service	-		-	0.00%	-		-	0.00%		-
36	Co-Curricular/Extracurricular	3,728,813		762,432	20.45%	3,880,946		789,244	20.34%		340,236
41	General Administration	4,550,266		1,266,021	27.82%	4,446,725		1,108,070	24.92%		377,967
51	Plant Maint. & Operations	11,506,116		2,474,118	21.50%	12,363,387		2,834,872	22.93%		1,259,794
52	Security & Monitoring	689,247		116,152	16.85%	967,668		100,033	10.34%		40,327
53	Data Processing Services	4,786,557		1,871,028	39.09%	3,332,147		1,174,849	35.26%		381,484
61	Community Services	6,230		1,007	16.17%	9,704		1,223	12.60%		5
71	Debt Service	1,384,070		129,715	9.37%	1,384,870		120,115	8.67%		23,439
81	Facilities Acquisition & Construction	543,194		495,072	91.14%	940,370		730,255	77.66%		144,673
93	Payments to Fiscal Agent of SSA	100,000		-	0.00%	100,000		-	0.00%		-
95	Payments to JJAEP	12,000		2,322	19.35%	25,000		-	0.00%		-
99	Intergovernmental Charges	567,000		136,963	24.16%	585,000		142,825	24.41%		142,825
	Total Expenditures	\$ 130,679,456	\$	29,472,702	22.55%	\$ 133,989,056	\$	32,286,645	24.10%	\$	11,521,691
								. , -		İ	. ,
Other	Sources and (Uses)										
7900	Non-Operating Resources	463,000		4,061	0.88%	330,202		5,351	1.62%		3,882
8900	Other Uses-Non-operating	(175,000)		,	0.00%	(175,000)		-	0.00%		-
	Total Other Sources and Uses	\$ 288,000	\$	4,061	1.41%	\$ 155,202	\$	5,351	3.45%	\$	3,882
	Net Change in Fund Delegan		•			// <b></b>		//			
	Net Change in Fund Balance	\$0	\$	(11,253,153)	0.00%	\$ (4,750,460)	\$	(15,399,276)	324.16%	\$	3,138,360

#### WICHITA FALLS INDEPENDENT SCHOOL DISTRICT YEAR TO DATE GENERAL FUND REVENUES COMPARISON SEPTEMBER 2019 and SEPTEMBER 2020

			2019-2020			2020-2021		Current
		BUDGET	ACTUAL	%	BUDGET	ACTUAL	%	Month
Local R	evenues							
5711	Current year tax levy	43,664,990	\$ 30,998	0.07%	45,413,696	\$-	0.00%	-
5712	Taxes-delinquent	806,118	458,293	56.85%	781,326	469,301	60.06%	137,687
5719	Tax penalties & interest	470,105	94,349	20.07%	491,807	111,240	22.62%	42,251
5735	Summer school tuition	7,450	580	7.79%	7,450	-	0.00%	-
5739	Tuition and Fess Local	25,000	5,418	21.67%	30,000	430	1.43%	430
5742	Interest income	500,000	149,126	29.83%	175,000	25,741	14.71%	6,747
5743	Facilities rental	107,000	62,150	58.08%	130,000	27,528	21.18%	2,563
5744	Gifts and local grants	27,000	27,000	100.00%	30,000	-	0.00%	-
5745	Insurance Proceeds	-	-	0.00%	-	-	0.00%	-
5749	Miscellaneous revenue	180,933	47,638	26.33%	147,500	623,919	423.00%	5,149
5755	Enterprise Revenue	8,000	2,188	27.35%	10,000	3,152	31.52%	451
	Local revenues to date before Athletics	45,796,596	877,740	1.92%	47,216,779	1,261,311	2.67%	\$ 195,278
5752	Scoreboard Fund	17,092	-	0.00%	19,000	-	0.00%	· ·
5752	Athletics Fund ticket sales	350,000	68,768	19.65%	350,000	(1,123)	-0.32%	21,419
	Total local revenues to date	46,163,688	946,508	2.05%	47,585,779	1,260,188	2.65%	\$ 216,697
			,		,,			•,
State Re	evenues							
5811	Available School Fund	3,200,166	-	0.00%	5,189,564	206,066	3.97%	206,066
5812	Foundation entitlements	70,943,475	15,503,547	21.85%	67,522,291	13,659,342	20.23%	13,659,342
5819	Other FSP Programs	-	180,979	0.00%	-	-	0.00%	-
5826	Pre K Supplement	-	-	0.00%	-	-	0.00%	-
5829	Misc. state programs	-	-	0.00%	-	-	0.00%	-
5831	TRS On-behalf	6,097,074	1,436,906	23.57%	6,246,758	1,687,193	27.01%	559,507
	Total state revenues to date	80,240,715	17,121,432	21.34%	78,958,613	15,552,601	19.70%	14,424,915
			· · ·		· · ·	· ·		· · ·
Federal	Revenues							
5941	Impact Aid	155,000	-	0.00%	155,000	-	0.00%	-
5946	ROTC salary reimbursement	165,000	29,908	18.13%	170,000	33,451	19.68%	10,953
5931	SHARS Revenue	3,257,053	111,147	3.41%	1,804,002	25,204	1.40%	-
5931	SHARS Revenue-Deferred	-	-	0.00%	-	-	0.00%	-
5919	Other Federal Revenues	300,000	-	0.00%	300,000	-	0.00%	-
5929	After School Snack Program	110,000	6,493	5.90%	110,000	10,574	9.61%	3,604
5927	Indirect costs	-	-	0.00%	-	-	0.00%	-
	Total federal revenues to date	3,987,053	147,548	3.70%	2,539,002	69,229	2.73%	14,557
	erating Resources							
7912	Sale of assets	50,000	4,061	8.12%	50,000	5,351	10.70%	3,882
7915	Transfers from Other Funds	413,000	-	0.00%	280,202	-	0.00%	-
	Total non-operating resources	463,000	4,061	0.88%	330,202	5,351	1.62%	3,882
		<b>A</b> 400 054 455	A 40.040 545	40.000/	<b>.</b>	<b>A</b> 40.007.005	40.05%	<b>A</b> 44 000 071
GRAND	TOTAL - GENERAL FUND	\$ 130,854,456	<b>\$ 18,219,549</b> 9	13.92%	\$ 129,413,596	\$ 16,887,369	13.05%	\$ 14,660,051

#### WICHITA FALLS INDEPENDENT SCHOOL DISTRICT YEAR TO DATE REVENUES AND EXPENSES COMPARISON SEPTEMBER 2019 and SEPTEMBER 2020

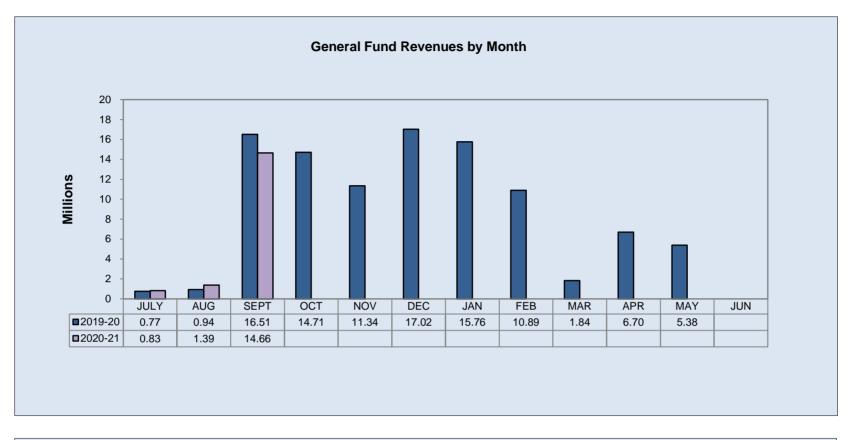
3 mont	hs has passed = 25.00%		2	2019-2020				2020-2021		
		CURRENT	YE	AR TO DATE	YEAR TO DATE		CURRENT	YEAR TO DATE	YEAR TO DATE	CURRENT
		BUDGET		ACTUAL	%		BUDGET	ACTUAL	%	MONTH
Revenu	Jes									
5700	Local Revenues	1,440,515	5 \$	303,751	21.09%		1,515,154	\$ 172,095	11.36%	120,067
5800	State Revenues	152,247	7	-	0.00%		152,247	-	0.00%	-
5900	Federal Revenues	6,361,642	2	1,130,400	17.77%		6,406,110	898,319	14.02%	508,216
5900	After School Supper Program	333,647	7	49,695	14.89%		273,315	22,245	8.14%	17,634
5900	After School Snack Program	-		-	0.00%		90,582	-	0.00%	-
	Total Revenues	\$ 8,288,051	\$	1,483,846	17.90%	\$	8,437,408	\$ 1,092,659	12.95%	\$ 645,917
_										
	ses by Function							• • • • • • • •	_	
35	Food Service	7,843,559	) \$	2,203,389	28.09%	\$	7,992,916	\$ 1,662,249	20.80%	633,664
51	Plant Maint. & Operations	-		-	0.00%		-	-	0.00%	-
81	Facilities Acquisition & Construction	-		-	0.00%	⊢	-	-	0.00%	-
	Total Expenditures	\$ 7,843,559	)\$	2,203,389	28.09%	\$	7,992,916	\$ 1,662,249	20.80%	\$ 633,664
Other S	Sources and (Uses)					⊢			_	
7900	Non-Operating Resources	\$ -	\$	11	0.00%	\$	-	\$-	0.00%	-
8900	Other Uses-Non-operating	(193,000	))	-	0.00%		(280,203)	-	0.00%	-
	Total Other Sources and Uses	\$ (193,000	)\$	11	0.01%	\$	(280,203)	\$-	0.00%	\$-
									_	
	Net Change in Fund Balance	\$ 251,492	2 \$	(719,532)	286.11%	\$	164,289	\$ (569,590)	346.70%	\$ 12,253

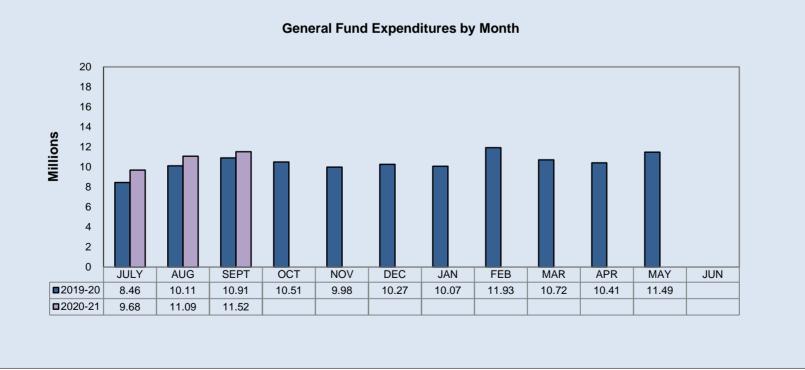
# DEBT SERVICE AND CAPITAL PROJECTS FUNDS

#### WICHITA FALLS INDEPENDENT SCHOOL DISTRICT YEAR TO DATE REVENUES AND EXPENSES COMPARISON SEPTEMBER 2019 and SEPTEMBER 2020

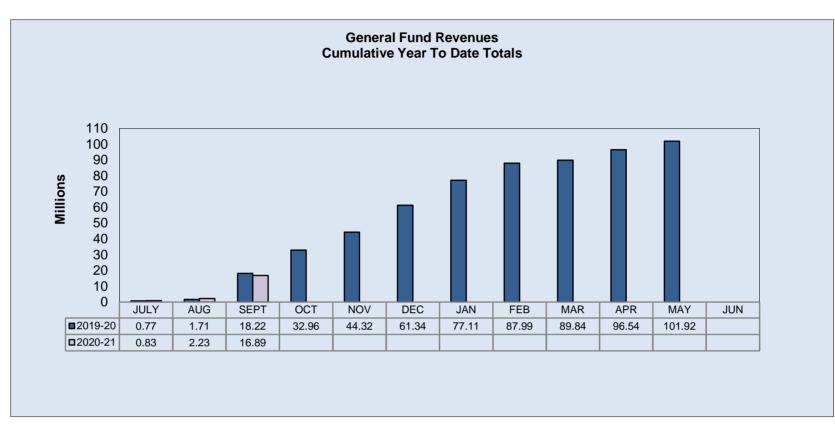
DEBT	SERVICE FUND			2	019-2020				2	020-2021			
	nths has passed = 25.00%		CURRENT			YEAR TO DATE		CURRENT			YEAR TO DATE	CU	RRENT
	•		BUDGET		ACTUAL	%		BUDGET		ACTUAL	%	м	ONTH
Rever	nues												
5700	Local Revenues		7,592,770	\$	108,110	1.42%		8,271,850	\$	104,493	1.26%		31,683
5800	State Revenues		789,087		-	0.00%		276,600		-	0.00%		-
5900	Federal Revenues		-		-	0.00%		-		-	0.00%		-
	Total Revenues	\$	8,381,857	\$	108,110	1.29%	\$	8,548,450	\$	104,493	1.22%	\$	31,683
Evnor	nses by Function					-					_		
71	Debt Service	\$	8,524,500	\$	1,656,500	19.43%	\$	8,548,450	\$	1,541,475	18.03%		3,000
		Ψ	0,324,300	Ψ	1,030,300	19.4370	Ψ	0,040,400	Ψ	1,541,475	10.03 %		3,000
	Total Expenditures	\$	8,524,500	\$	1,656,500	19.43%	\$	8,548,450	\$	1,541,475	18.03%	\$	3,000
						_					_		
	Sources and (Uses)			<b>^</b>		-	<b>^</b>		<b>^</b>				
7900	Non-Operating Resources	\$	-	\$	-	0.00%	\$	-	\$	-	0.00%		-
	Total Other Sources and (Uses)	\$	-	\$	-	0.00%	\$	-	\$	-	0.00%	\$	-
	Net Change in Fund Balance	\$	(142,643)	\$	(1,548,390)	1085.50%	\$	-	\$	(1,436,982)	0.00%	\$	28,683
	TAL PROJECTS FUND		2019							020-2021			
3 mor	nths has passed = 25.00%		CURRENT BUDGET	YE	AR TO DATE	YEAR TO DATE %		CURRENT BUDGET	YE	AR TO DATE	YEAR TO DATE %		RRENT ONTH
Rever	nues												
5700	Local Revenues		-	\$	1,211	0.00%		-	\$	-			-
5800	Ctota Davanuaa				• • • • •	0.00%				-	0.00%		
5900	State Revenues		-		-	0.00%		-			0.00% 0.00%		-
	Federal Revenues		-		-	_		-			-		-
	Federal Revenues		-	\$	-	0.00% 0.00%	\$			-	0.00% 0.00%	•	-
		\$		\$	-	0.00%	\$		\$	-	0.00%	\$	- - -
	Federal Revenues Total Revenues	\$	-	\$	-	0.00% 0.00%	\$			-	0.00% 0.00%	\$	-
Exper	Federal Revenues Total Revenues Inses by Function	\$	-	\$	-	0.00% 0.00% <b>0.00%</b>	\$			-	0.00% 0.00% <b>0.00%</b>	\$	- - -
Exper 11	Federal Revenues Total Revenues	\$	-	\$	-	0.00% 0.00%	\$			-	0.00% 0.00% 0.00%	\$	
Exper	Federal Revenues         Total Revenues         Inses by Function         Instruction         Plant M&O	\$	-	\$	-	0.00% 0.00% 0.00%	\$			-	0.00% 0.00% <b>0.00%</b>	\$	
<b>Exper</b> 11 51	Federal Revenues         Total Revenues         Inses by Function         Instruction	\$ 	- - - - -	\$	-	0.00% 0.00% 0.00% 0.00% 0.00%	\$			-	0.00% 0.00% 0.00% 0.00%	\$	
<b>Exper</b> 11 51 53	Federal Revenues         Total Revenues         Inses by Function         Instruction         Plant M&O         Data Processing Services	\$ 	- - - - - -	\$	-	0.00% 0.00% 0.00% 0.00% 0.00%	\$			-	0.00% 0.00% 0.00% 0.00% 0.00%	\$	-
Exper 11 51 53 81	Federal Revenues         Total Revenues         Inses by Function         Instruction         Plant M&O         Data Processing Services         Facilities Acquisition & Construction         Total Expenditures		- - - - - - - -		- - 1,211 - - - -	0.00% 0.00% 0.00% 0.00% 0.00% 0.00% 0.00%		- - - - - -	\$	- - - - - - - - - - -	0.00% 0.00% 0.00% 0.00% 0.00% 0.00%		
Exper 11 51 53 81 Other	Federal Revenues         Total Revenues         Inses by Function         Instruction         Plant M&O         Data Processing Services         Facilities Acquisition & Construction         Total Expenditures         Sources and (Uses)		- - - - - - - -		- - 1,211 - - - - -	0.00% 0.00% 0.00% 0.00% 0.00% 0.00% 0.00%		- - - - - -	\$	- - - - - - - - - - -	0.00% 0.00% 0.00% 0.00% 0.00% 0.00% 0.00%	\$	- - - -
Exper 11 51 53 81	Federal Revenues         Total Revenues         Inses by Function         Instruction         Plant M&O         Data Processing Services         Facilities Acquisition & Construction         Total Expenditures		- - - - - - - -		- - 1,211 - - - -	0.00% 0.00% 0.00% 0.00% 0.00% 0.00% 0.00%		- - - - - - -	\$	- - - - - - - - - -	0.00% 0.00% 0.00% 0.00% 0.00% 0.00%		
Exper 11 51 53 81 Other 7900	Federal Revenues         Total Revenues         Inses by Function         Instruction         Plant M&O         Data Processing Services         Facilities Acquisition & Construction         Total Expenditures         Sources and (Uses)         Non-Operating Resources         Other Uses-Non-operating	\$	- - - - - - - - -	\$	- - 1,211 - - - - -	0.00% 0.00% 0.00% 0.00% 0.00% 0.00% 0.00% 0.00%	\$	- - - - - - - -	\$	- - - - - - - - - -	0.00% 0.00% 0.00% 0.00% 0.00% 0.00% 0.00% 0.00%	\$ \$ \$	- - - -
Exper 11 51 53 81 Other 7900	Federal Revenues         Total Revenues         Instruction         Instruction         Plant M&O         Data Processing Services         Facilities Acquisition & Construction         Total Expenditures         Sources and (Uses)         Non-Operating Resources		- - - - - - - - - - - -		- - 1,211 - - - - - - - -	0.00% 0.00% 0.00% 0.00% 0.00% 0.00% 0.00%		- - - - - - - - -	\$	- - - - - - - - - - - - -	0.00% 0.00% 0.00% 0.00% 0.00% 0.00% 0.00% 0.00% 0.00% 0.00%	\$ \$	- - - - - - - - - - -

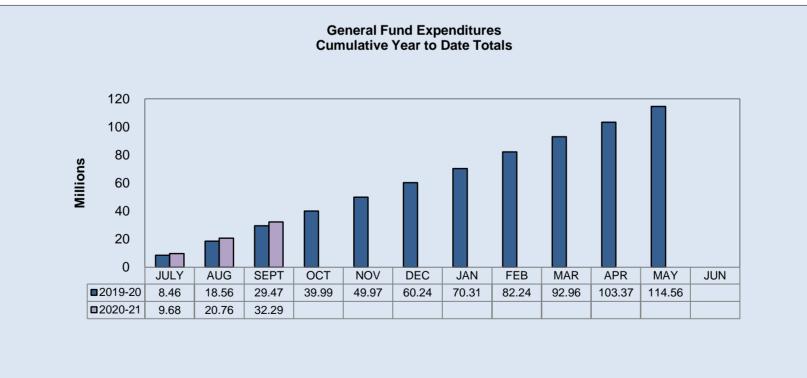
# Board Graphs September 30, 2020





# Board Graphs September 30, 2020





Board Graphs September 30, 2020



## WICHITA FALLS ISD Investments Report September 2020

		1			September 202	20			1	
DATE		DEGO	PURCH			PURCHASE	CURRENT	@	CURRENT	YEAR TO
RATE	CUSIP #	DESC	DA	TE RATE	PAR VALUE	COST	BOOK VALUE	September 30, 2020	MONTH	DATE
GENER	RAL OPERA							—		
GENER										
America	an National I	MMKT		0.5000%	\$3,306,896.39	\$3,306,896.39	\$3,306,896.39	\$3,306,896.39	\$1,358.44	\$4,164.10
	ERM Baland			0.1400%	\$1,161,446.82	\$1,161,446.82	\$1,161,446.82	\$1,161,446.82	\$131.20	\$497.99
	OL BALAN			0.1474%	\$20,634,282.51	\$20,634,282.51	\$20,634,282.51	\$20,634,282.51	\$1,750.90	\$5,460.38
	OL Prime B			0.2619%	\$2,941,626.13	\$2,941,626.13	\$2,941,626.13	\$2,941,626.13	\$633.16	\$2,526.55
				0.1474%	\$0.00	\$0.00	\$0.00	\$0.00	\$0.00	\$294.70
	ational Bank			0.2200%	\$3,148,375.05	\$3,148,375.05	\$3,148,375.05	\$3,148,375.05	\$584.66	\$2,289.74
	an National			0.5500%	\$3,144,612.09	\$3,144,612.09	\$3,144,612.09	\$3,144,612.09	\$1,415.04	\$7,612.93
	an National I			0.3351%	\$3,016,058.10	\$3,016,058.10	\$3,016,058.10	\$3,016,058.10	\$873.02	\$2,893.95
	MONTH CD		PURCH		ψ3,010,030.10	ψ5,010,050.10	ψ3,010,030.10	φ3,010,030.10	ψ075.0Z	ψ2,090.95
			MATUR							•
PREVIC	US MONTI	IS MATUR								\$0.00
	GENERAL				\$37,353,297.09	\$37,353,297.09	\$37,353,297.09	\$37,353,297.09	\$6,746.42	\$25,740.34
TOTAL					\$67,000,207.00	φ07,000,207.00	φ07,000,207.00	φ07,000,207.00	φ0,7 10.12	φ <u>2</u> 0,7 10.0 1
FOOD		UND								
TEXPO	OL BALANO	) CF		0.1474%	\$46,529.97	\$46,529.97	\$46,529.97	\$46,529.97	\$15.29	\$117.94
	OL Prime B			0.2619%	\$8,940.64	\$8,940.64	\$8,940.64	\$8,940.64	\$1.89	\$7.63
	MONTH CD		PURCH		φ0,010.01	<i>\\</i> 0,010.01	φ0,010.01	φ0,010.01	φ1.00	\$0.00
			MATUR							<b> </b>
PREVIC	JUS MONTI	H'S MATUR								\$0.00
	FOOD SER				\$55,470.61	\$55,470.61	\$55,470.61	\$55,470.61	\$17.18	\$125.57
					<i>\\\\\\\\\\\\\</i>	<i>\</i> <b>\\\\\\\\\\\\\</b>	<i>tccttttttttttttt</i>	<i>\\\\\\\\\\\\\</i>	<i></i>	¢0.01
INTERE	EST AND SI	NKING FU	ND							
				0.44740/	¢4 004 470 47	¢4 004 470 47	¢4 004 470 47	¢4 004 470 47	¢455.07	¢000.04
	OL BALANO			0.1474%	\$1,301,179.17	\$1,301,179.17	\$1,301,179.17	\$1,301,179.17	\$155.97	\$806.91
			PURCH		\$1,339.40	\$1,339.40	\$1,339.40	\$1,339.40	\$0.30	\$1.04
IIN I KA-			MATUR							\$0.00
	US MONTI									\$0.00
	INTEREST				\$1,302,518.57	\$1,302,518.57	\$1,302,518.57	\$1,302,518.57	\$156.27	\$0.00
IOIAL					φ1,302,310.37	φ1,302,510.57	φ1,302,310.37	φ1,302,310.37	φ130.2 <i>1</i>	\$007.95
	CONSTRUC		D							
DOND										
America	an National I	MMKT		0.1000%	\$257.09	\$257.09	\$257.09	\$257.09	\$0.02	\$0.06
	OL BALAN			0.1474%	\$10.57	\$10.57	\$10.57	\$10.57	\$0.00	\$0.00
	OL Prime B			0.2619%	\$63.93	\$63.93	\$63.93	\$63.93	\$0.00	\$0.00
	MONTH CD		PURCH		<i>\\</i>	<i><i><i></i></i></i>		<i>\\</i>		<b> </b>
			MATUR							
PREVIC	JUS MONTI	- 								\$0.00
	BOND CON				\$331.59	\$331.59	\$331.59	\$331.59	\$0.02	\$0.06
					<b>7</b> 00.000					<b>****</b>
WORK	ER'S COMP	ENSATION								
TEXPO	OL BALANO	)E		0.1474%	\$561,133.11	\$561,133.11	\$561,133.11	\$561,133.11	\$67.95	\$251.35
PREVIC	OUS MONT	H'S MATUF	RITIES					· · · · ·		
TOTAL	WORKER'S	COMPEN	SATION FUND		\$561,133.11	\$561,133.11	\$561,133.11	\$561,133.11	\$67.95	\$251.35
τοται			S & INTEREST EARNING	is l	\$39,272,750.97	\$39,272,750.97	\$39,272,750.97	\$39,272,750.97	\$6,987.84	\$26,925.27
					φ <b>3</b> 3,212,130.31	<i>\\$33,212,130.31</i>	ψ <b>33</b> ,212,1 <b>30</b> .31	<i>\\</i> 05,212,150.51	ψ0,307.0 <del>4</del>	Ψ20,323.21
TEXPO	OL HIGHES	T BALAN	CE 09/29/2020:	GENERAL OPERATING FUND	\$24,269,205.89					
				FOOD SERVICE	\$55,453.43					
				INTEREST & SINKING FUND	\$1,301,576.72					
				BOND CONSTRUCTION	\$74.50					
				WORKER'S COMPENSATION	\$561,065.16					
				MAINTENANCE TAX NOTE	\$0.00					
					00.00			1		
TOTAL					\$26,187,375.70					

# Wichita Falls ISD

Property Tax Collections Report September 30, 2020

This statement is compiled from the tax collections monthly statement for the month of September 2020 submitted to us by the Wichita County Tax Assessor-Collector, Tommy Smyth.

This statement shows total collections for the month. The breakdown is as follows:

# **Maintenance & Operations**

	Original Levy Adjustments Adjusted Levy	Current		
	\$ 44,813,574 \$ (156,226.80) \$ 1,077,927.67 current	Month	YTD	
	<b>\$ 1,782,268 \$ (207,401.15) \$ 808,137.36</b> prior years	Collections	Collected	Budget
5711	Current Year	\$-	43,579,419.14	\$ 44,325,266
5712	Prior Years	144,997.48	766,729.09	670,000
5719	Penalty, Interest, & Misc Fees Collected	41,620.83	481,961.04	440,000
	Refunds	(3,745.28)	(291,001.81)	
	Adjustments	(6,496.43)	(366,998.75)	
	Totals	\$ 176,376.60	44,170,108.71	\$45,435,266.00
	Uncollected Levy		1,886,066.51	

# **Interest & Sinking**

	Original Levy	A	djustments	Α	djusted Levy					
	\$ 8,314,552 \$ 280,255	\$ \$	(28,985.77) (39,022.37)		198,662.08 104,317.85	current prior years	_			
5711	Current Year						\$	-	8,086,903.75	\$ 7,581,915
5712	Prior Years							25,960.86	136,914.33	110,000
5719	Penalty, Interes	st, 8	Misc Fees C	olle	cted			6,851.32	73,547.60	60,000
	Refunds							(679.94)	(50,066.72)	
	Adjustments							(1,205.32)	(68,008.15)	
	Totals						\$	30,926.92	8,179,290.81	\$ 7,751,915.00
	Uncollected Lev	vy							302,979.91	

# Wichita County

Page 3 of 18

#### YEAR-TO-DATE SUMMARY PART C

Tax Year = 2019 AND Year End Date = 09/30/2020 AND Month Range from 09/01/2020 to 09/29/2020 and Tax Units = {multiple} AND Date Type = 1

CURRENT YEA	R INFORMATION	Start Financial Year 10/01/2	2019			00	02 - WICHITA FALLS I.S.D
Start Value 6,726,764,037	Start Exemption 1,960,086,814	Start Taxable 4,766,677,223	Rate 1.150000	Calc Start Levy 54,816,788.06	Actual Start Levy 53,128,125.21	Start Frozen Loss 1,688,662.50	Start + Frozen 54,816,787.71
Adjusted Value 6,720,283,566	Adjusted Exemption 1,977,732,129	Adj Taxable 4,742,551,437	Rate 1.150000	Calc Adj Levy 54,539,341.53	Actual Current Levy 52,873,462.20	Adj Frozen Loss 1,665,350.69	Act Levy + Act Frozen 54,538,812.89
Start Value 6,726,764,037	Net Value Adj (6,480,471)	Start Value + Net Value Adj 6,720,283,566			Actual Current Value 6,720,283,566	Other Loss 0.00	
Start Exemption 1,960,086,814	Net Exmp Adj 17,645,315	Start Exemp + Net Exmp Adj 1,977,732,129			Actual Current Exemption 1,977,732,129		

1974	1.16								
1974	1.16						AS OF 09/30/2020		
		0.00	0.00		0.00	1.16	0.00	0.00	100.00
1975	63.00	0.00	0.00		0.00	9.97	53.03	0.00	15.82
1976	9.70	0.00	0.00		0.00	0.00	9.70	0.00	0.00
1977	46.70	0.00	0.00		0.00	0.00	46.70	0.00	0.00
1978	46.70	0.00	0.00		0.00	0.00	46.70	0.00	0.00
1979	155.82	0.00	0.00		0.00	0.00	155.82	0.00	0.00
1980	70.48	0.00	0.00		0.00	0.00	70.48	0.00	0.00
1981	223.19	0.00	0.00		0.00	0.00	223.19	0.00	0.00
1982	236.98	0.00	0.00		0.00	0.00	236.98	0.00	0.00
1983	441.32	0.00	0.00		0.00	15.61	425.71	0.00	3.53
1984	454.16	0.00	0.00		0.00	2.51	451.65	0.00	0.55
1985	1,421.55	0.00	0.00		0.00	5.17	1,416.38	0.00	0.36
1986	1,501.91	0.00	0.00		0.00	38.60	1,463.31	0.00	2.57
1987	1,395.65	0.00	0.00		0.00	106.59	1,289.06	0.00	7.63
1988	1,093.61	0.00	0.00		0.00	0.00	1,093.61	0.00	0.00
1989	1,684.70	0.00	0.00		4.94	47.17	1,637.53	0.00	2.79
1990	1,872.35	0.00	0.00		0.00	0.00	1,872.35	0.00	0.00
1991	733.86	0.00	0.00		0.00	0.00	733.86	0.00	0.00
1992	689.15	0.00	0.00		5.12	10.24	678.91	0.00	1.48
1993	3,525.91	0.00	0.00		0.00	0.00	3,525.91	0.00	0.00
1994	4,261.33	0.00	0.00		0.00	65.03	4,196.30	0.00	1.52
1995	5,032.87	0.00	0.00		30.47	253.22	4,779.65	0.00	5.03
1996	3,398.11	0.00	0.00		13.04	13.46	3,384.65	(0.08)	0.39
1997	4,236.23	0.00	0.00		0.00	0.00	4,236.23	0.00	0.00
1998	5,527.87	0.00	0.00		29.12	29.12	5,498.75	0.00	0.52
1999	7,704.95	0.00	(864.15)	17	103.48	208.57	6,632.23	0.00	3.04
2000 TDSummaryC.rpt Revised	9,011.35 9/29/2020	0.00 5:06:22PM	(114.16) * = This year	and prior years	103.48 s	115.06	8,782.13	(204.00)	1.29

# Wichita County

#### YEAR-TO-DATE SUMMARY PART C

Tax Year = 2019 AND Year End Date = 09/30/2020 AND Month Range from 09/01/2020 to 09/29/2020 and Tax Units = {multiple} AND Date Type = 1

COL %	REFUNDS DUE	CALC BALANCE	NET YTD PAID	NET MTD PAID	NET YTD ADJ	NET MTD ADJ	0 and Tax Units = {multiple} Al NET START BALANCE	YEAR
		AS OF 09/30/2020						
3.24	0.00	6,909.36	232.06	206.96	0.00	0.00	7,141.42	2001
2.46	(0.01)	8,194.57	206.96	206.96	(179.04)	0.00	8,580.57	2002
4.76	(0.01)	12,175.79	609.60	240.68	(179.04)	0.00	12,964.43	2003
1.54	0.00	19,604.22	307.24	233.84	(779.71)	(15.64)	20,691.17	2004
1.45	0.00	26,006.20	385.09	206.77	(939.99)	(15.64)	27,331.28	2005
4.24	0.00	23,757.99	1,052.33	209.03	(1,651.95)	(13.94)	26,462.27	2006
5.10	0.00	22,550.10	1,212.87	157.23	(4,191.63)	(197.37)	27,954.60	2007
6.29	0.00	25,758.13	1,728.97	250.15	(3,332.32)	(199.03)	30,819.42	2008
5.60	0.00	37,989.40	2,256.36	232.51	(22,077.42)	(199.20)	62,323.18	2009
4.03	0.00	50,564.73	2,126.94	310.89	(1,005.92)	(12.00)	53,697.59	2010
5.44	0.00	47,386.16	2,728.13	272.70	(979.95)	(12.05)	51,094.24	2011
4.61	0.00	62,033.69	3,000.60	519.06	(1,029.56)	(12.10)	66,063.85	2012
9.85	0.00	80,356.02	8,783.82	557.60	(1,597.07)	(12.05)	90,736.91	2013
11.90	0.00	91,674.64	12,387.67	2,480.99	(332.91)	(11.35)	104,395.22	2014
14.82	0.00	99,331.46	17,283.93	2,537.15	(622.03)	(12.30)	117,237.42	2015
19.58	0.00	145,367.54	35,404.33	4,022.30	(979.59)	(94.85)	181,751.46	2016
30.55	0.00	209,469.13	92,181.55	16,048.20	(22,249.17)	(98.13)	323,899.85	2017
40.91	0.00	402,164.44	278,506.31	38,075.15	(116,788.28)	(1,943.60)	797,459.03	2018
98.55	0.00	764,812.13	52,108,650.07	103,900.52	(254,663.01)	(4,852.50)	53,128,125.21	2019
	(204.10)	2,189,046.52	52,569,966.31	170,958.34	(434,556.90)	(7,701.75)	55,193,569.73	OTAL

\* = This year and prior years

# WICHITA FALLS INDEPENDENT SCHOOL DISTRICT PROJECTED REVENUE YEAR TO DATE COMPARISON

September 30, 2020

Revenues Current year tax levy Taxes-delinquent Tax penalties & interest Summer School Tuition	ACTUAL 43,610,417	BUDGET	PROJECTED	DIFFERENCE		YEAR TO DATE ACTUAL	PERCENT COLLECTED
Current year tax levy Taxes-delinquent Tax penalties & interest		BUDGET	PROJECTED	DIFFERENCE		ACTUAL	ICOLLECIEL
Current year tax levy Taxes-delinquent Tax penalties & interest	43,610,417						
Taxes-delinquent Tax penalties & interest	+3,010,417	\$ 45,413,696	\$ 45,413,696	\$-		\$-	0
Tax penalties & interest	795,223	781,326	781,326	- -		469,301	60
•	480,328	491,807	491,807	-		111,240	239
	580	7,450	7,450	-		-	00
Tuition & Fees	37,242	30,000	30,000	-		430	1
Interest income	535,720	175,000	175,000	-		25,741	159
Facilities rental	149,161	130,000	130,000	-		27,528	219
Gifts and local grants	32,681	30,000	30,000	-		-	0
Insurance Proceeds	986	-	-	-		-	00
Miscellaneous revenues	151,889	147,500	147,500	-		623,919	4239
Enterprising Revenue	14,130	10,000	10,000	-		3,152	329
				-			39
	-			-		-	00
Athletics Fund ticket sales	293,124	350,000	350,000	-		(1,123)	09
Total local revenues to date	46,101,481	47,585,779	47,585,779	-		1,260,188	39
		E 400 E04	5 400 504				
				-			49
		67,522,291	67,522,291	53,862,949	Α	13,659,342.00	209
	180,979	-	-	-		-	00
-	-	-	-	-		-	00
••	-	-	-	-			09
6	170,642	-	-	-		-	00
	-	-	-	-		-	09
				-			27%
Total state revenues to date	80,853,162	78,958,613	78,958,613	53,862,949		15,552,601	20%
I Revenues							
Impact Aid	202,582	300,000	300,000	-		-	09
ROTC salary reimbursement	282,764	110,000	110,000	-		33,451	309
SHARS Revenue	3,286,730	1,804,002	1,804,002	-		25,204	19
E-rate funding	110,474	155,000	155,000	-		-	09
After School Snack Program	179,374	170,000	170,000	-		10,574	69
Total federal revenues to date	4,061,924	2,539,002	2,539,002	-		69,229	3%
perating Resources							
	32 875	50.000	50.000			5 351	119
							09
	413 000	280 202	280 202				00
				-		5.351	20
) TOTAL - GENERAL FUND	\$ 131,462,442	\$ 129,413,596	\$ 129,413,596	\$ 53,862,949		\$ 16,887,369	13%
Projected FSP Payment/Due from State				\$ 53,862,949			
						WFISD Actual	TEA Hold
	Attendance		1st 6 Weeks				Harmless
on following assumptions:	Projections	Budgeted	Attendance	6 Weeks		Difference	Difference
	-						
		-	-	-		. ,	(14.72
				-			
			17 661 539	/ 30.130			(13.30
		-				-	- (104.000
	Local revenues to date before Athletics         Scoreboard Fund         Athletics Fund ticket sales         Total local revenues to date         evenues         Available School Fund         Foundation entitlements         Other Foundation School Programs         Other State Program Revenue         PreK Supplement         High School Allottment         Misc. state programs         TRS On-behalf         Total state revenues to date         Impact Aid         ROTC salary reimbursement         SHARS Revenue         E-rate funding         After School Snack Program         Total federal revenues to date         verating Resources         Sale of assets         Loan Proceeds         Transfer from Other Funds         Total non-operating resources	Local revenues to date before Athletics45,808,357Scoreboard Fund-Athletics Fund ticket sales293,124Total local revenues to date46,101,481evenues-Available School Fund4,135,544Foundation entitlements69,767,407Other Foundation School Programs180,979Other Foundation School Programs-PreK Supplement-High School Allottment170,642Misc. state programs-TRS On-behalf6,598,590Total state revenues to date80,853,162Revenues-Mipact Aid202,582ROTC salary reimbursement282,764SHARS Revenue3,286,730E-rate funding110,474After School Snack Program-Transfer from Other Funds-Sale of assets32,875Loan Proceeds-Transfer from Other Funds413,000Total - GENERAL FUND\$ 131,462,442Projected FSP Payment/Due from State-Projected FSP Payment/Due from State-In following assumptions:ProjectionsRefined ADA-(ADA FTE Report- 1st 6 weeks)13,534,080Regular ADA-(ADA FTE Report- 1st 6 we	Local revenues to date before Athletics         45,808,357         47,216,779           Scoreboard Fund         -         19,000           Athletics Fund ticket sales         293,124         350,000           Total local revenues to date         46,101,481         47,585,779           evenues         -         -         -           Available School Fund         4,135,544         5,189,564           Foundation entitlements         69,767,407         67,522,291           Other State Program Revenue         -         -           PreK Supplement         -         -           High School Allottment         170,642         -           Misc. state programs         -         -           Total state revenues to date         80,853,162         78,958,613           Revenues         -         -         -           Impact Ald         202,582         300,000           ROTC salary reimbursement         282,764         110,000           SHAFS Revenue         3,286,730         1,840,4002           E-rate funding         110,474         156,000           After School Snack Program         179,374         170,000           Transfer from Other Funds         413,000         280,202	Local revenues to date before Athletics         45,808,357         47,216,779         47,216,779           Scoreboard Fund         19,000         19,000         19,000         19,000           Scoreboard Fund         293,124         350,000         350,000         350,000           Total local revenues to date         46,101,481         47,585,779         47,585,779           evenues         44,135,544         5,189,564         5,189,564           Available School Fund         6,9,767,407         67,522,291         67,522,291           Other Foundation School Programs         180,979         -         -           Other Foundation School Programs         10,642         -         -           Other State Program Revenue         -         -         -           PreK Supplement         -         -         -           Ligh School Allottment         170,642         -         -           TRS On-behalf         6,598,590         6,246,758         6,246,758           Total state revenues to date         80853,162         78,958,613         78,958,613           Revenues         -         -         -         -           Impact Aid         202,522         300,000         300,000           StARS Re	Local revenues to date before Athletics         45,808,357         47,216,779         47,216,779         -           Scoreboard Fund         -         19,000         -         -         19,000         -           Total local revenues to date         46,101,481         47,585,779         47,585,779         -           Available School Fund         64,135,544         5,189,564         5,189,564         -           Coundation entitlements         69,767,407         67,522,291         63,3862,949           Other State Program Revenue         -         -         -         -           Program Revenue         -         -         -         -         -           Filds School Allottment         170,642         -	Local revonues to date before Athletics         45,808,357         47,216,779         47,216,779         -           Scoreboard Fund         -         19,000         -         19,000         -           Scoreboard Fund         233,124         350,000         350,000         -           Total local revenues to date         46,101,481         47,585,779         47,585,779         -           evenues         -         -         -         -         -           Available School Fund         4,135,544         5,180,564         -         -           Foundation entitlements         69,767,407         67,522,291         67,522,291         53,862,949         A           Other State Program Revenue         -         -         -         -         -           PreK Supplement         -         -         -         -         -           Bites State programs         -         -         -         -         -         -           Revenues         -         -         -         -         -         -         -           Revenues         -         -         -         -         -         -         -           Revenues         -         202,562	Local revenues to date before Athletics         45,808,357         47,216,779         47,216,779         -         1,261,311           Scoraboard Fund         19,000         350,000         -         (1,123)           Total local revenues to date         46,101,481         47,585,779         47,585,779         -         1,260,188           evenues         44,135,544         6,189,564         5,189,564         -         206,066,00           Fundation entitlements         69,767,407         67,522,291         53,862,949         A         13,669,342,00           Other Foundation School Programs         180,979         -

# WICHITA FALLS ISD BOARD OF TRUSTEES November 10, 2020

Agenda Item:	October, 2020 Budget Amendments					
Administrator Responsible:	Tim Sherrod, Chief Financial Officer					
Attachments:	Attachment					
<u>X</u> Action Needed	Future Action Information Report					

## Administrative Recommendation:

That the Wichita Falls Independent School District Board of Trustees approves the attached budget amendments to the 2020-2021 budgets, as detailed on the attached Budget Amendment report. These amendments are submitted by Tim Sherrod, Chief Financial Officer, and as recommended by Michael S. Kuhrt, Superintendent of Schools.

## **Explanation:**

Budgeted funds that are transferred between functions, as well as increases/decreases to the district's legally adopted budgets, require Board approval in the form of a budget amendment.

#### Fiscal Note:

General Operating revenues reflect no change and expenditures reflect a change of \$161,398 and a total budgeted deficiency of expenditures over revenues of \$4,911,858.

There are no proposed amendments to the Food Service or Debt Service budgets.

The detail of the proposed amendments and cross-function transfers is reflected on the attached Budget Amendment report.

# Memorandum

To: Mr. Michael Kuhrt, Superintendent

From: Tim Sherrod, Chief Financial Officer

Date: November 10, 2020

Subject: October 2020 Budget Amendments/Revisions

General Operating Fund (199) Please approve the following inter-functional budget transfers:

Campus/Dept.	Amount	From Function	To Function
114 – Haynes Elementary Mailing Needs	\$300	11	23
119 – Lamar Elementary COVID Supply Needs	\$2,000	13	11
121 – Milam Elementary Instructional Supplies	\$300	11	12
125 – Booker T Washington Eleme TEPSA Dues	entary \$1,033	11	23
126 – West Foundation Elementary Counselor Supply Needs Instructional Supplies Nurse Supply Needs	/ \$150 \$1,400 \$100	11 12 11	31 11 33
932 – CTE Director Computers for WFHS	\$5,000	13	11
935 – Special Education Staff Dev Training Staff Dev Training	\$912 \$176	11 11	31 41

**General Operating Fund (181/199):** Please approve the following budget revisions to appropriate additional revenue and expenditures:

Campus/Dept	Account	Amount
2 Maint/1 Warehouse Vans	199 E 51 6631 00 820 0 99 000	\$87,108
1 Maintenance Truck	199 E 51 6631 00 820 0 99 000	\$38,039
1 Police Interceptor	199 E 52 6631 00 855 0 99 000	\$36,251
Total Budget Revisions for October		\$161,398

Attached spreadsheet(s) reflect the impact to the budget.

#### Wichita Falls Independent School District General Operating Fund Budget Oct-20

Revenues:	0	Original perating Fund 199 Sep		Proposed fers & Revisions Increase/ (Decrease)		Amended Operating Fund 199 Sep
5700 - Local Revenues	¢	A7 606 770	¢		•	17 606 770
5800 - Local Revenues 5800 - State Program Revenues	\$	47,585,779	\$	-	\$	47,585,779
5900 - State Program Revenues		78,958,613		-		78,958,613
Total Revenues	\$	2,539,002 129,083,394	\$		\$	2,539,002
I otal Hevendes	φ	129,003,394	φ	-	φ	129,083,394
Expenditures						
11 - Instruction	\$	82,508,994		1,529	\$	82,510,523
12 - Instructional Resources and Media Services	•	1,535,703		(2,200)	+	1,533,503
13 - Curriculum and Instructional Staff Development		1,648,717		(2,000)		1,646,717
21 - Instructional Leadership		2,714,226		(_,····,		2,714,226
23 - School Leadership		7,594,595		1,333		7,595,928
31 - Guidance, Counseling and Evaluation Services		5,178,014		1,062		5,179,076
32 - Social Work Services		325,089		•		325,089
33 - Health Services		1,825,402		100		1,825,502
34 - Student Transportation		2,622,500		-		2,622,500
36 - Cocurricular/Extracurricular Activities		3,880,946		-		3,880,946
41 - General Administration		4,446,725		176		4,446,901
51 - Plant Maintenance and Operations		12,363,387		125,147		12,488,534
52 - Security and Monitoring Services		967,668		36,251		1,003,919
53 - Data Processing Services		3,332,147		-		3,332,147
61 - Community Services		9,704		-		9,704
71 - Debt Service		1,384,870				1,384,870
81 - Facilities Acquisition and Construction		940,370		-		940,370
93 - Payments to Fiscal Agent		100,000		-		100,000
95 - Payments to JJAEP		25,000				25,000
99 - Other Intergovernmental Charges		585,000				585,000
Total Expenditures	\$	133,989,058	\$	161,398	\$	134,150,456
Other Financing Sources (Uses)						
Sale of Real & Personal Property	¢	50.000	٠		•	50.000
Transfer in from Food Service Fund	\$	50,000	\$	-	\$	50,000
		280,202		-	\$	280,202
Transfer to Capital Projects for Stadium Maintenance		(75,000)		-	\$	(75,000)
Transfer to Capital Projects for Athletics Transfer to Capital Projects for Fine Arts		(50,000)		-	\$	(50,000)
Transier to Capital Projects for Fille Arts		(50,000)		-		(50,000)
Excess (Deficiency) of Revenues Over Expenditures	\$	(4,750,460)	\$	(161,398)	\$	(4,911,858)

.

### Wichita Falls Independent School District Food Service Budget Oct-20

	Original hild Nutrition Funds 240 & 242 Sep		ncrease/ ecrease)	Ch	Amended ild Nutrition Funds 240 & 242 Sep
Revenues:	 <u> </u>				•
Local Revenues	\$ 1,515,154	\$	-	\$	1,515,154
State Program Revenues	152,247	·	-	•	152,247
Federal Program Revenues	6,770,007		-		6,770,007
Total Revenues	\$ 8,437,408	\$	-	\$	8,437,408
Expenditures					
Instruction					
Instructional Resources and Media Services					
Curriculum and Instructional Staff Development					
Instructional Leadership					
School Leadership					
Guidance, Counseling and Evaluation Services					
Health Services					
Student Transportation					
Food Services	\$ 7,992,916	\$	-	\$	7,992,916
Cocurricular/Extracurricular Activities					
General Administration					
Plant Maintenance and Operations					
Security and Monitoring Services					
Data Processing Services					
Community Services					
Facilities Acquisition and Construction					
Payments to Fiscal Agent					
Other Intergovernmental Charges	 				. <u> </u>
Total Expenditures	\$ 7,992,916	\$	-	\$	7,992,916
Other Financing Sources (Uses)					
Operating Transfers In					
Operating Transfers Out to General Operating Fund	\$ (280,203)	\$	-	\$	(280,203)
Excess (Deficiency) of Revenues Over Expenditures	\$ 164,289	\$	-	\$	164,289

## Wichita Falls Independent School District Debt Service Budget Oct 20

	D	Original ebt Service Fund 599 Sep		crease/ ecrease)		Amended ebt Service Fund 599 Sep
Revenues:						
Local Revenues	\$	8,271,850	\$	-	\$	8,271,850
State Program Revenues		276,600		-		276,600
Federal Program Revenues		-				
Total Revenues	\$	8,548,450	\$	-	\$	8,548,450
Expenditures						
Instruction						
Instructional Resources and Media Services						
Curriculum and Instructional Staff Development						
Instructional Leadership						
School Leadership						
Guidance, Counseling and Evaluation Services						
Health Services						
Student Transportation						
Food Services						
Cocurricular/Extracurricular Activities						
General Administration						
Plant Maintenance and Operations						
Security and Monitoring Services						
Data Processing Services						
Community Services						
Debt Service	\$	8,548,450		-	\$	8,548,450
Facilities Acquisition and Construction						
Payments to Fiscal Agent						
Total Expenditures	\$	8,548,450	\$	-	\$	8,548,450
Other Financing Sources (Uses)						
Sale of Bonds						
Excess (Deficiency) of Revenues Over Expenditures	\$		\$		\$	
Excess (Denoted by) of neveriles Over Experialates	9		φ		-Φ	

# WICHITA FALLS ISD BOARD OF TRUSTEES November 10, 2020

Agenda Item:	Texas Education Agency Waiver Application for Expedited and General State Waiver for Staff Development					
Administrator Responsible:	Debby Patterson, Executive Director of School Administration					
Attachments:	None					
<u>X</u> Action Needed	Future ActionPresentationReport					

# Administrative Recommendation:

That the Board of Trustees for WFISD approves the request for submitting an application for expedited and general state waiver for a reduction in instructional days for 2021-2022 in order to provide staff development as prepared by Debby Patterson, Executive Director of School Administration, and as recommended by Michael S Kuhrt, Superintendent of Schools.

# Explanation:

Texas Education Agency offers a *Staff Development Minutes Waiver* that provides for a maximum of 2,100 total waiver minutes to use for professional development for districts that provide operational and instructional minutes. Prior to a district adopting their 2021-2022 school calendar, the Board must approve of administration seeking a waiver from TEA, and TEA approving the waiver for the District. The *Staff Development Minutes Waiver*, once available in TEAL should be applicable for one year only.

Each district may choose how to apply their approved *Staff Development Minutes Waiver*. Schools may choose to offer early release, late start, all day staff development, or a combination. However, the total waiver minutes for staff development shall not exceed 2,100 minutes per year.

This waiver is for staff development in place of student instruction; therefore, the waiver minutes are only applicable to staff development provided instead of student instruction during the school year. Effective with the 2018-2019 school year, the *Staff Development Minutes Waiver* may not be used prior to the first day of student instruction or after the last day of student instruction. On staff development days when students are in attendance part of the day, in order to receive full ADA funding, the district or open-enrollment charter school must provide at least 120 minutes of student instruction. *Instructional* minutes are defined in the SAAH as the portion of the school day in which instruction takes place along with other exceptions. In addition to the 120 minutes of student instruction, any staff development waiver minutes reported must reflect actual staff development minutes provided.

Fiscal Note: None

# WICHITA FALLS ISD BOARD OF TRUSTEES November 16, 2020

Agenda Item:	Request to use alternate 7 <sup>th</sup> grade reading instrument due to COVID-19					
Administrator Responsible:	Shannon Kuhrt, Director of Assessment					
Attachments:	Presentation					
<u>X</u> Action Needed	Future ActionPresentationReport					

## Administrative Recommendation:

That the Wichita Falls Independent School District Board of Trustees approves the waiver to use alternate 7<sup>th</sup> grade reading instrument due to COVID-19 as submitted by Shannon Kuhrt, Director of Assessment, and as recommended by Michael S. Kuhrt, Superintendent of Schools.

# Explanation:

TEC, §28.006(c-1) requires each school district to administer at the beginning of the seventh grade a reading instrument adopted by the commissioner to each student whose performance on the grade 6 STAAR reading assessment did not demonstrate reading proficiency.

The commissioner has adopted the following:

- Istation's Indicators of Progress, Advanced Reading (ISIP-AR)
- Reading Analysis and Prescription System (RAPS 360)
- Texas Middle School Fluency Assessment (TMFSA)
- Woodcock Johnson III Diagnostic Reading Battery (WJ III DRB)

LEAs are required to use one of these reading diagnostic instruments. However, because of disruptions to the 2019-2020 school year and possible disruptions to the 2020-2021 school year resulting from COVID-19, districts may request a waiver in order to use another instrument approved by a local district board of trustees in order to best meet student needs in the 2020-2021 school year only. A waiver of the requirement to use an adopted instrument will only be approved for one year and will not be waived in the 2021-2022 school year and beyond.

The district is seeking Board approval to use MAP Reading Fluency as the alternate 7<sup>th</sup> grade reading instrument for the 2020-2021 school year. This assessment can be administered both to in person and remote learners. The assessment allows for progress monitoring and will best meet our student's needs for this school year.



# Reading Instruments Guidance June 4, 2020

disasterinfo@tea.texas.gov

# tea.texas.gov/coronavirus

#### Kindergarten

TEC, §28.006(b) requires the commissioner to adopt a multidimensional assessment tool that includes a reading instrument and tests at least three developmental skills, including literacy, for use in diagnosing the reading development and comprehension of kindergarten students.

The commissioner has adopted **TX-KEA** (CLI).

TEC, §28.006(b-1) permits the commissioner to approve an alternative reading instrument for use in diagnosing the reading development and comprehension of kindergarten students.

The commissioner has approved mCLASS Texas Edition (Amplify) as the alternative reading instrument.

Information regarding training opportunities for these instruments will be made available soon.

LEAs are required to use one of these two reading diagnostic instruments for the beginning-of-year screener, starting in the 2020-2021 school year. However, because of disruptions to the 2019-2020 school year and possible disruptions to the 2020-2021 school year resulting from COVID-19, districts may request a waiver in order to continue to use the instrument they used in the 2019-2020 school year or another instrument approved by a local district board of trustees in order to best meet student needs in the 2020-2021 school year only.

A waiver of the requirement to use one of the two specified instruments will only be approved for <u>one year</u> and will not be waived in the 2021-2022 school year and beyond.

Even with potential disruptions screening to monitor reading development and comprehension of students is critical in supporting their growth and academic success.

New 6/4/2020 For more detailed information about the two approved kindergarten instruments please visit https://tea.texas.gov/academics/early-childhood-education/early-childhood-data-collection-requirements

#### Grades 1 and 2

TEC, §28.006(b-1) requires each school district to administer, at the first and second grade levels, a reading instrument on the list adopted by the commissioner or by a district-level committee.

Free options that are available for the 2020-2021 school year include:

- mCLASS Texas Edition (Amplify)
- Fastbridge earlyReading (Illuminate Education)
- CBMreading (Illuminate Education)
- TPRI/Tejas Lee

# Grade 7

TEC, §28.006(c-1) requires each school district to administer at the beginning of the seventh grade a reading instrument adopted by the commissioner to each student whose performance on the grade 6 STAAR reading assessment did not demonstrate reading proficiency.

The commissioner has adopted the following:

- Istation's Indicators of Progress, Advanced Reading (ISIP-AR)
- Reading Analysis and Prescription System (RAPS 360)
- Texas Middle School Fluency Assessment (TMFSA)
- Woodcock Johnson III Diagnostic Reading Battery (WJ III DRB)

LEAs are required to use one of these reading diagnostic instruments. However, because of disruptions to the 2019-2020 school year and possible disruptions to the 2020-2021 school year resulting from COVID-19, districts may request a waiver in order to use another instrument approved by a local district board of trustees in order to best meet student needs in the 2020-2021 school year only.

A waiver of the requirement to use an adopted instrument will only be approved for <u>one year</u> and will not be waived in the 2021-2022 school year and beyond.

## Dyslexia Screening Posted May 28, 2020

School districts must meet the requirements of TEC §28.006 (required reading instruments) and §38.003 (screening for dyslexia), both of which deal, at least in part, with early screening for dyslexia. Note: the screening requirements have been conditionally waived for kindergartners during the 2019-20 school year (as further described in the *Special Education FAQ* on TEA's <u>COVID-19 Support: Special Education</u> web page).

The criteria in the Dyslexia Handbook for kindergarten and grade 1 screening instruments are designed to meet the requirements of both laws. *Should a district wish to use a single instrument to meet the requirements of both TEC §28.006 and §38.003, the district may, but is not required to do so.* 

Districts must select dyslexia screening instrument(s) that measure the skills identified in the *Dyslexia Handbook*-<u>2018 Update</u> (Figure 2.2, page 12).

# There is not a specific list of screening instruments a district must select from to use when screening students for dyslexia.

## Q Are LEAs still required to screen kindergarten students for Dyslexia for the 2019-2020 school year?

Please refer to the *COVID19 Special Education Q&A* on TEA's <u>COVID-19 Support: Special Education</u> web page.

# Q How will LEAs code kindergarten and first grade dyslexia screening results in TSDS/ PEIMS for the 2019-2020 school year?

Please refer to the *COVID19 Special Education Q&A* on TEA's <u>COVID-19 Support: Special Education</u> web page.

## Waiver Guidance

A district may choose one of the following three options:

(A) Request a waiver to use an alternate district-selected kindergarten reading instrument and an alternate district-selected seventh grade reading instrument

- (B) Request a waiver to use an alternate district-selected kindergarten reading instrument only
- (C) Request a waiver to use an alternate district-selected seventh grade reading instrument only

Follow the instructions below to complete a reading diagnostic instrument waiver request:

- 1. Please visit TEA's State Waivers webpage to access general information about the waiver process: <u>https://tea.texas.gov/texas-schools/waivers/state-waivers</u>
- Please also review Waiver Process FAQ for information on how to access TEAL for the purposes of submitting a waiver request: <u>https://tea.texas.gov/sites/default/files/Waiver%20Process%20FAQ.pdf</u>
- Once in the TEAL waiver application, under the "Create New Waiver" tab, select the waiver type "Other Waiver" to create and submit a request for waiver to use an alternate kindergarten or 7<sup>th</sup> grade reading instrument due to circumstances related to COVID-19.
- **4.** Please complete the LEA contact information, including filling in the date the board approved the waiver request.
- **5.** For the section titled "Waiver Description" please use this language:
  - A. "Waiver to use alternate K and 7th grade reading instruments due to COVID-19" if requesting a waiver of both requirements
  - B. "Waiver to use alternate kindergarten reading instrument due to COVID-19" if requesting a waiver of the kindergarten requirement only
  - C. "Waiver to use alternate 7th grade reading instrument due to COVID-19" if requesting a waiver of the seventh-grade requirement only
- **6.** For "General Questions #1," please use this language:
  - A. "Waiver to use alternate K and 7th grade reading instruments due to COVID-19" to request a waiver of both requirements
  - B. "Waiver to use alternate kindergarten reading instrument due to COVID-19" to request a waiver of the kindergarten requirement only
  - C. "Waiver to use alternate 7th grade reading instrument due to COVID-19" to request a waiver of the seventh-grade requirement only
- 7. For "General Questions #2," please enter N/A
- **8.** For "General Question #3," please use this language:
  - A. "TEC 28.006(c-1) and 28.006(c-2)" if requesting a waiver of both requirements
  - B. "TEC 28.006(c-2)" if requesting a waiver of kindergarten requirement only
  - C. "TEC 28.006(c-1)" if requesting a waiver of seventh-grade requirement only
- 9. For "General Question #4," please enter N/A
- 10. For "General Question #5," please enter N/A
- **11.** For "General Question #6," please enter  $N/A_{29}$
- **12.** For "Requested Years," please select only "2020-2021"

- **13.** For "LEA Attachments," please include the board agenda from meeting in which the waiver application request was approved.
- 14. Please submit your completed waiver. For a *District Editor*, at the end of the waiver application you will find a Complete & Route button. This will route the application to your Superintendent for review and approval. For a *District Superintendent*, at the end of the waiver application you will find a Review and Submit button. This will take you to a review and submit details page. If the application is complete and ready for submission, select the Submit to TEA button.

# WICHITA FALLS ISD BOARD OF TRUSTEES November 10, 2020

Agenda Item:	Instructional Materials Adoption Committees for Prekindergarten Systems				
Administrator Responsible:	Dr. Travis Armstrong, Dipprey, Director of Early Learning				
Attachments:	List of Proposed Committee Members				
Action Needed	X Future Action Presentation Report				

# Administrative Recommendation:

That the Wichita Falls Independent School District Board of Trustees Board of Trustees approves the list of committee members for the Instructional Materials Adoption Committee for Prekindergarten Systems as submitted by Travis Armstrong, Director of Early Learning and as recommended by Michael S. Kuhrt., Superintendent of Schools.

## **Explanation:**

Through Proclamation 2021, the Texas Education Agency will release funds to districts for the purchase of new instructional materials for Prekindergarten. The Instructional Materials Adoption Committee is comprised of classroom teachers, parent volunteers and community members who are charged to make decisions regarding instructional materials.

Pending approval of the committee, the next steps in the process include:

- November or Early December: Introductory meeting of the Instructional Materials Adoption Committee and Process at the WFISD Education Center
- January-March: Committee Meetings to Review Curriculum
- February: Publisher Hearing at Region IX ESC
- March: Recommendation presented to the School Board

# Proclamation 20-21 PreK Systems Curriculum Adoption Committee

Name	Role				
Makayla Atchley	ECSE Inclusion Teacher, Brook Village				
Elise Fox	Teacher, Brook Village				
Bethany Horschler	Teacher, Booker T Washington				
Kristin Lambert	Teacher, Milam				
Jennifer Nava	Teacher, Head Start, Brook Village				
Robin Norriss	Teacher, Jefferson				
Mayra Lopez	Teacher, Bilingual, Brook Village				
Victoria Salinas-Davis	Teacher, Bilingual, Brook Village				
Paula Tinker	Assistant Principal of Early Learning, Farris Early Childhood Center				
Lainey Johnson	Parent				
Danielle Whalen	Parent				
Sarah Cates	Director of Preschool Ministries, First Baptist Church				
Michael Smith	City Councilman, Board of Directors of Early Head Start				
November or Early December: Introductory Meeting of Curriculum Adoption Committee at the WFISD Education Center January-March: Committee Meetings to Review Curriculum February: Publisher Hearing at Region IX ESC March: Recommendation presented to the School Board					

# WICHITA FALLS ISD BOARD OF TRUSTEES November 10, 2020

Agenda Item:	District Improvement Plan: 2020-2021 Goals and Performance Objectives				
Administrator Responsible:	Dr. Peter Griffiths, Associate Superintendent				
Attachments:	District Improvement Plan				
<u>X</u> Action Needed	Future ActionPresentationsReport				

## Administrative Information:

Per Board Policy, BQ (Local), a board shall ensure that a district improvement plan is developed, reviewed, and revised annually for the purpose of improving the performance of all students. A board shall annually approve performance objectives.

The District Improvement Plan and Performance Objectives are submitted by Dr. Peter Griffiths, Associate Superintendent, and recommended by Michael S. Kuhrt, Superintendent of Schools.

# WICHITA FALLS ISD BOARD OF TRUSTEES NOVEMBER 10, 2020

Agenda Item:	Minutes				
Administrator Responsible:	Michael S. Kuhrt, Superintendent of Schools				
	Attachments: Minutes of Special Session, October 13, 2020 Minutes of Public Hearing FIRST Report, October 19, 2020				
	inutes of Regular Meeting, October 19, 2020				
Auministrative Recommendation	Action NeededX_Future Action				

That the Wichita Falls Independent School District Board of Trustees approves the proposed minutes of a special session, October 13, 2020, minutes of a public hearing FIRST report, October 19, 2020 and a regular meeting, October 19, 2020 as recommended by Michael S. Kuhrt, Superintendent of Schools.

# Explanation:

Following are copies of the minutes of a special session, October 13, 2020, minutes of a public hearing FIRST report, October 19, 2020 and minutes of a regular meeting, October 19, 2020. These minutes will become official upon approval by the Board.

#### WICHITA FALLS INDEPENDENT SCHOOL DISTRICT BOARD OF TRUSTEES WFISD ADMINISTRATION BUILDING – BOARD ROOM SPECIAL SESSION MEETING OCTOBER 13, 2020

#### CALL TO ORDER AND OPENING STATEMENT:

The Board of Trustees of the Wichita Falls Independent School District met in a special session meeting on the above date. The meeting was called to order at 12:00 p.m. by Ms. K. Elizabeth Yeager, board president.

As President of the Board of Trustees of the Wichita Falls Independent School District, I, K. Elizabeth Yeager, hereby call to order of the Special Session of the Board of Trustees. Pursuant to Governor Abbott's Temporary Suspension of Open Meetings Laws issued on March 16, 2020, and consistent with new state and local mandates on public health and social distancing amidst the outbreak of COVID-19, this Special Session of the Wichita Falls ISD Board of Trustees is being conducted via Google Meet, which is available to the public via a link posted on the Board's website. A quorum of the Board of Trustees may not be physically present at one location.

Board members present: Ms. K. Elizabeth Yeager, Mr. Dale Harvey, Mr. Tom Bursey, Mr. Mark Lukert, Ms. Katherine McGregor, Mr. Robert Payton and Mr. Mike Rucker. Ms. K. Elizabeth Yeager, board president, noted that a quorum was present and the meeting had been duly called and notice of the meeting had been posted for the time and manner required by law.

Staff members present: Mr. Michael S. Kuhrt, Superintendent of Schools, Mr. Tim Sherrod, Chief Financial Officer, Dr. Peter Griffiths, Associate Superintendent, Ms. Debby Patterson, Executive Director of School Administration, Ms. Cyndy Kohl, Director of Human Resources, Ms. Ashley Thomas, Communications Officer, Ms. Ann Work Goodrich, Communications, Ms. Denise Brown, Director of Finance, Ms. Lauren Zotz, Director of Purchasing and Ms. Debbie Dipprey, Director of Secondary Curriculum.

Also present were Ms. Trish Choate, reporter for Times Record News and Ms. Emily Bjorklund, reporter for KAUZ Channel 6.

#### **INVOCATION:**

Mr. Mike Rucker gave the invocation.

#### **PUBLIC COMMENT:**

Public comments at special sessions are limited to topics that are listed on the agenda. Speakers may register in-person, 30 minutes before the meeting begins.

Ms. Valerie Rhoades, community member, states that the WFISD sought community input to help with passing a bond and feels that Wichita Falls Independent School District Board of Trustees ignored the community input. Ms. Rhoades will still vote no for the upcoming school bond.

Ms. Megan Hoover, community member, strongly supports the upcoming school bond. She encourages communities to educate themselves with facts and vote yes for the upcoming school bond.

Ms. Jessica Traw, community member, supports the school bond and is optimistic about the opportunities that the proposed new facilities will provide to all of our students. Ms. Traw appreciates the WFISD leadership and due diligence on the bond issues.

#### SUPERINTENDENT'S REPORT:

Mr. Michael S. Kuhrt, Superintendent of Schools, gave a report to the Wichita Falls Independent School District Board of Trustees report on enrollment and COVID 19.

#### FINANCIAL SERVICES:

#### FINANCIAL REPORTS AS OF AUGUST 31, 2020:

Mr. Tim Sherrod, Chief Financial Officer, recommended that the Wichita Falls Independent School District Board of Trustees approve the attached year-to-date financial reports and investment reports.

This item will be placed on the consent agenda for the Board of Trustees regular meeting on October 19, 2020.

#### AUGUST 2020 BUDGET AMENDMENTS:

Mr. Mark Lukert, seconded by Mr. Mike Rucker, moved that the Wichita Falls Independent School District Board of Trustees approve the attached budget amendments to the 2020-2021 budgets.

Carried unanimously by a vote of 7-0

#### PUBLIC SCHOOL TRANSPORTATION INTERLOCAL AGREEMENT:

Mr. Tim Sherrod, Chief Financial Officer, recommended that the Wichita Falls Independent School Board of Trustees approve the Public School Transportation Interlocal Agreement between Wichita Falls ISD and Burkburnett ISD.

The Public School Transportation Interlocal Agreement will allow both Burkburnett ISD and Wichita Falls ISD transportation departments to enter each other's district boundaries for the purpose of providing public school transportation services to students who reside in one district but are enrolled in the other district.

This agreement will begin on November 1, 2020 and continue until the end of the 2020-2021 school year, with options to review one-year terms through the end of the 2022-2023 school year.

This item will be placed on the consent agenda for the Board of Trustees regular meeting on October 19, 2020.

#### ADMINISTRATIVE SERVICES:

#### **TASB RECOMMENDED LOCAL POLICY UPDATE 115:**

Ms. Debby Patterson, Executive Director of School Administration, recommended that the Wichita Falls Independent School Board of Trustees add, revise or delete (LOCAL) policies as recommended by TASB Policy Service and according to the Instruction Sheet for TASB Localized Policy Manual Update 115.

Update 115 encompasses changes based on legislation from the Regular Session of 86<sup>th</sup> Texas Legislative that impose change effective with the 2020-2021 school year. Recommended changes to local policies address the following topics:

- Adopting and amending local policies
- Compensation and benefits
- Employee and Student freedom from discrimination, harassment, and retaliation
- Professional development
- Equal educational opportunity
- Admission
- Counseling and mental health
- Child abuse and neglect
- Student and parents complaints/grievances and public complaints

This item will be placed on the consent agenda for the Board of Trustees regular meeting on October 19, 2020.

#### **INSTRUCTIONAL SERVICES:**

#### AMENDMENT OF EIAA(REGULATION): SEMESTER EXAMINATION GUIDELINES GRADES 7-12:

Ms. Debby Dipprey, Director of Secondary Curriculum and District Coordinator for School Improvement, recommended that the Wichita Falls Independent School District Board of Trustees approve the proposed amendments to EIAA (Regulation) Semester Examination Guidelines for Grades 7-12.

Since the inception of EIAA (Regulation), many changes have occurred within the WFISD. The discontinuation of the practice of semester exam exemption coupled with the many new course offerings associated with the Career Education Center prompted a group of campus and district administrators to review the current guidelines regarding semester examinations for grades 7-12. The proposed amendment to EIAA represents the outcomes of that review. The proposed changes to Regulation EIAA would provide teachers of non-core content courses the flexibility to provide students with a culminating semester project rather than a tradition comprehensive semester examination. Additionally, the proposed changes to EIAA provide clarity for all stakeholders as to the expectations and guidelines governing the implementation of culminating semester projects.

This item will be placed on the consent agenda for the Board of Trustees regular meeting on October 19, 2020.

#### **BOARD MATTERS:**

#### **MINUTES:**

Minutes of a special session, September 11, 2020, minutes of special session, September 15, 2020 and a regular meeting September 21, 2020.

This item will be placed on the consent agenda for the Board of Trustees regular meeting on October 19, 2020

#### 2020 BOND ACTIVITY:

Mr. Michael S. Kuhrt, Superintendent of Schools, reported to the Wichita Falls Independent School District Board of Trustees an update on Bond Activity.

#### HUMAN RESOURCES:

#### **PERSONNEL REPORT:**

Mrs. Cyndy Kohl, Director of Human Resources reported to the Wichita Falls Independent School District Board of Trustees a review of employee resignations/retirements that have been submitted since the last board meeting. The resignations/retirements have been accepted by Mr. Michael S. Kuhrt, Superintendent of Schools, in accordance with the requirements of Policy DFE (LOCAL).

#### LETTERS OF RETIREMENT SINCE THE SUBMISSION OF THE LAST BOARD AGENDA:

#### **Professionals**

Leggett, Penny – Teacher, Zundy (1/01/2021)

#### Clerical/Auxiliary/Support

Ruddy, Cody – Welder, Maintenance (12/31/2020) Shadwick, Debra – Food ervice Worker, Child Nutrition (8/31/2020) Wuthrich, Marilyn – Clerk, Maintenance (12/18/2020)

#### LETTERS OF RESIGNATION SINCE THE SUBMISSION OF THE LAST BOARD AGENDA:

#### **Professionals**

Heilman, Jamie – SLP, SPED (10/05/2020) Pierce, MacKenzie – Teacher, Fowler (12/18/2020) Redillo, Carla – Teacher, Franklin (5/23/2020)

#### Clerical/Auxiliary/Support

Alexander, Mark – Aide, Brook Village (10/09/2020) Angerman, Miranda – Clerk, WFHS (8/27/2020) Calloway, Dudley – Aide, McNiel (9/14/2020) Lieurance, Katie – Aide, Farris (10/12/2020) McNabb, Adysen – Aide, Farris (9/11/2020) Schleich, Sarah – LVN, Barwise (9/04/2020)

#### **TEACHER APPLICANT POOL:**

Mr. Tom Bursey, seconded by Mr. Robert Payton, moved that the Wichita Falls Independent School District Board of Trustees approve the proposed teacher applicant pool (Exhibit A).

Carried unanimously by a vote of 7 - 0

#### **RECESS:**

Ms. K. Elizabeth Yeager, board president, recessed the special session meeting to go into closed session at 12:54 p.m.

#### **CLOSED SESSION:**

Closed Session:

- 1. Personnel Matters Including the Appointment, Evaluation, Reassignment, Duties, Discipline, Dismissal and/or Compensation of Individual District Employees (Pursuant to Texas Government Code Section 551.074)
- 2. Discussion of Purchase, Exchange, Lease or Value of Real Property (Pursuant to Texas Government Code Section 551.072)

#### **ADJOURNED:**

No further action and meeting was adjourned at 3:44 p.m.

President, Board of Trustees

Secretary, Board of Trustees

#### WICHITA FALLS INDEPENDENT SCHOOL DISTRICT BOARD OF TRUSTEES WFISD ADMINISTRATION BUILDING – BOARD ROOM PUBLIC HEARING 2019-2020 SCHOOL FIRST RATING, OCTOBER 19, 2020

#### CALL TO ORDER AND OPENING STATEMENT:

The Board of Trustees of the Wichita Falls Independent School District met in a special session meeting on the above date. The meeting was called to order at 5:30 p.m. by Ms. K. Elizabeth Yeager, board president.

Pursuant to Governor Abbott's Temporary Suspension of Open Meetings Laws issued on March 16, 2020, and consistent with new state and local mandates on public health and social distancing amidst the outbreak of COVID-19, this Public Hearing Meeting of the Wichita Falls ISD Board of Trustees is being conducted via Google Meet, which is available to the public via a link posted on the Board's website. A quorum of the Board of Trustees may not be physically present at one location.

Board members present: Ms. K. Elizabeth Yeager, Mr. Tom Bursey, Mr. Robert Payton and Mr. Mike Rucker. Ms. K. Elizabeth Yeager, board president, noted that a quorum was present and the meeting had been duly called and notice of the meeting had been posted for the time and manner required by law. Ms. Katherine McGregor arrived at 5:32 p.m. and Mr. Dale Harvey arrived at 5:39 p.m. Mr. Mark Lukert was absent.

Staff members present: Mr. Michael S. Kuhrt, Superintendent of Schools, Mr. Tim Sherrod, Chief Financial Officer, Ms. Ashley Thomas, Communications Officer and Ms. Ann Work Goodrich, Communications Specialist.

#### FIRST REPORT:

Mr. Tim Sherrod, Chief Financial Officer presented the FIRST Report for the 2019 - 2020 school year based on the 2018 - 2019 data. The Wichita Falls Independent School District received a Pass Rating of 94.

#### **PUBLIC COMMENT:**

No public comments during the public hearing.

#### ADJOURNMENT:

No further action and Ms. K. Elizabeth Yeager, board president, adjourned the meeting at 5:40 p.m.

President, Board of Trustees

Secretary, Board of Trustees

#### WICHITA FALLS INDEPENDENT SCHOOL DISTRICT BOARD OF TRUSTEES WFISD ADMINISTRATION BUILDING – BOARD ROOM REGULAR BOARD MEETING OCTOBER 19, 2020

#### CALL TO ORDER AND OPENING STATEMENT:

The Board of Trustees of the Wichita Falls Independent School District met in a regular board meeting on the above date. The meeting was called to order at 6:00 p.m. by Ms. K. Elizabeth Yeager, board president.

As President of the Board of Trustees of the Wichita Falls Independent School District, I, K. Elizabeth Yeager, hereby call to order the Regular Meeting of the Board of Trustees. Pursuant to Governor Abbott's Temporary Suspension of Open Meetings Laws issued on March 16, 2020, and consistent with new state and local mandates on public health and social distancing amidst the outbreak of COVID-19, this Regular Meeting of the Wichita Falls ISD Board of Trustees is being conducted via Google Meet, which is available to the public via a link posted on the Board's website. A quorum of the Board of Trustees may not be physically present at one location.

Board members present: Ms. K. Elizabeth Yeager, Mr. Dale Harvey, Mr. Tom Bursey, Mr. Mark Lukert, Ms. Katherine McGregor, Mr. Robert Payton and Mr. Mike Rucker. Ms. K. Elizabeth Yeager, board president, noted that a quorum was present and the meeting had been duly called and notice of the meeting had been posted for the time and manner required by law.

Staff members present: Mr. Michael S. Kuhrt, Superintendent of Schools, Dr. Peter Griffiths, Associate Superintendent, Mr. Tim Sherrod, Chief Financial Officer, Ms. Debby Patterson, Executive Director of School Administration, Ms. Ashley Thomas, Communications Officer, Ms. Ann Work Goodrich, Communications Specialist and Mr. Brady Woolsey, Executive Director of Operations.

Also present was Ms. Trish Choate, reporter for Times Record News.

#### PLEDGE OF ALLEGIANCE:

Ms. K. Elizabeth Yeager led the Pledge of Allegiance.

#### **INVOCATION:**

Mr. Mike Rucker gave the invocation.

#### **PRESENTATIONS:**

#### TASSP REGION 9 PRINCIPAL AND ASSISTANT PRINCIPAL OF THE YEAR:

The Wichita Falls Independent School District Board of Trustees recognized Shannon Cunningham and TiAda Radtke for being named the Texas Association of Secondary School Principals Region 9 Principal and Assistant Principal of the Year.

Shannon Cunningham, principal of Kirby Middle School, has been selected to represent the Texas Association of Secondary School Principals as Region 9 Outstanding Principal of the Year. Ms. Cunningham, a 3-year principal, has headed the leadership team at Kirby Middle School since 2018. She attended North Central College in Naperville, IL and earned a Bachelor of Arts degree in Spanish Secondary Education. She attended University of North Carolina-Chapel Hill and was awarded a Master of Education degree in Educational Leadership. She is currently a doctoral candidate in Educational Leadership at the University of North Texas.

TiAda Radtke, assistant principal of Rider High School, has been selected to represent the Texas Association of Secondary School Principals as Region 9 Outstanding Assistant Principal of the Year. Ms. Radtke, a 7-year assistant

principal has headed the leadership team at Rider High School since 2014. She attended Midwestern State University and earned a Bachelor of Science degree in Education in sport and Exercise Science and a Master of Education degree in Educational Leadership.

TASSP recognizes outstanding principals and assistant principals from the twenty region Education Service Centers in the state. School administrators are nominated and chosen by their peers within their regions. Nominations are based upon exemplary performance and outstanding leadership.

As Region 9 winners, Ms. Cunningham and Ms. Radtke are eligible to compete for the state title of Texas Principal of the Year and Texas Assistant Principal of the Year. Each of the region winners will be recognized during the Josten's Night of the Stars Award Dinner held in conjunction with the TASSP Summer Workshop held each year in June in Austin, TX. Each will be presented with an award and recognized in a commemorative book titled *Texas Principals, Texas Heroes*.

#### NATIONAL MERIT SEMIFINALISTS AND COMMENDED FINALISTS:

The Wichita Falls Independent School District Board of Trustees recognized students who received National Merit Semifinalist and Commended honors.

Over 1.5 million juniors in about 21,000 high schools entered the 2021 National Merit Scholarship Program by taking the 2019 Preliminary SAT/National Merit Scholarship Qualifying Test, which served as an initial screen of program entrants. There were approximately 16,000 Semifinalists, representing less than one percent of U.S. high school seniors. We are proud to have four of these students in WFISD.

#### National Merit Semifinalist

Kofi Agyepong – Hirschi Matthew Bitz – Rider Risha Parmar – Rider Manasvi Reddy – Rider

#### **National Merit Commended**

Leesa Parmar – Rider Lauren Waters – Rider

#### CHARTWELLS K12 "HERO BEHIND THE FOOD" RECOGNITION:

The Wichita Falls Independent School District Board of Trustees recognized Carrie Richardson for being recognized by Chartwells K12 as one of five outstanding chefs across the country for feeding students and communities during the COVID-19 pandemic.

While school lunch may look different this year with classrooms and common areas transformed into cafeterias, school district chefs and cafeteria teams are still serving meals prepared with local ingredients, authentic flavors and a lot of heart. To honor these heroes behind the food, Chartwells K12 celebrated Chef Appreciation Week by recognizing the men and women dedicated to serving kids throughout the year. Five chefs across the country were selected for their exceptional efforts going above and beyond during the COVID-19 pandemic.

At Wichita Falls ISD, Chef Carrie from the Chartwells K!@ dining team was honored for the positive impact she made during emergency and summer feeding efforts and bringing culinary excellence to the district throughout the year.

#### **PUBLIC COMMENT:**

Ms. Jeanette Perry, community member, will not vote for a bond because Ms. Perry feels this bond will not help all students.

Ms. Esteban Blis, community member, will not vote for a bond based on the location of the schools.

#### SUPERINTENDENT'S REPORT:

The Wichita Falls Independent School District Board of Trustees heard an updated report from Mr. Michael S. Kuhrt, Superintendent of Schools on Covid19. Mr. Brady Woolsey, Executive Director of Operations gave an update on Facilities.

#### CONSENT AGENDA:

Mr. Tom Bursey, seconded by Mr. Robert Payton, moved that the Wichita Falls Independent School District Board of Trustees approve the consent agenda consisting of the following items: financial reports as of August 31, 2020, Public School Transportation Interlocal Agreement, TASB Recommended Local Policy Update 115, Amendment of EIAA(REGULATION): Semester Examination Guidelines for Grades 7-12 and minutes.

Carried unanimously by a vote of 7 - 0

#### **INSTRUCTIONAL SERVICES:**

#### DISTRICT IMPROVEMENT PLAN: 2020-2021 GOALS AND PERFORMANCE OBJECTIVES:

Dr. Peter Griffiths, Associate Superintendent, recommended that the Wichita Falls Independent School District Board of Trustees develop the District Improvement Plan: 2020-2021 goals and performance objectives.

Per Board Policy, BQ (Local), a board shall ensure that a district improvement plan is developed, reviewed and revised annually for the purpose of improving the performance of all students. A board shall annually approve performance objectives.

This item will be placed on the action agenda for the Board of Trustees special session meeting on November 10, 2020.

#### **BOARD MATTERS:**

#### 2020 BOND ACTIVITY:

Mr. Michael S. Kuhrt, Superintendent of Schools, reported to the Wichita Falls Independent School District Board of Trustees that Bond presentations were still going on and no additional updates on 2020 Bond Activity.

#### HUMAN RESOURCES:

#### **TEACHER APPLICANT POOL:**

No teacher applicant pool for the regular meeting on October 19, 2020.

#### **ADJOURNMENT:**

No further action was taken and Ms. K. Elizabeth Yeager, board president, adjourned the meeting at 7:12 p.m.

President, Board of Trustees

Secretary, Board of Trustees

# WICHITA FALLS ISD BOARD OF TRUSTEES November 10, 2020

Agenda Item:	Monthly Personnel Report			
Administrator Responsible:	Cyndy Kohl, Director of Human Resources			
Attachments:	No Attachment			
Action Needed	_Future ActionPresentationX_Report			

## Administrative Recommendation:

That the Wichita Falls Independent School District Board of Trustees reviews the employee resignations/retirements that have been submitted since the last Board meeting. The resignations/retirements have been accepted by Michael S. Kuhrt, Superintendent of Schools, in accordance with the requirements of Policy DFE (Local).

# Letters of Retirement:

<u>Professionals</u> Mayo, Susan – Deaf Ed Coordinator, SPED (12/18/20)

# **Clerical/Auxiliary/Support**

# Letters of Resignation:

<u>Professionals</u> Nihof, Berta – Teacher, Southern Hills (9/25/20) Saucedo, Lauren – Teacher, Southern Hills (10/01/20) Taylor, Jennifer – Teacher, Burgess (10/14/20)

<u>Clerical/Auxiliary/Support</u> Swant, Callie – Aide, Fain (10/23/20) Williams, Shae (Reed) – Aide, Kirby (10/07/20)

# WICHITA FALLS ISD BOARD OF TRUSTEES November 10, 2020

Agenda Item:	Applicant Pool			
Administrator Responsible:	Cyndy Kohl, Director of Human Resources			
Attachments:	Applicant Pool			
X_Action Needed	Future ActionPresentationReport			

# Administrative Recommendation:

That the Wichita Falls Independent School District Board of Trustees approve the proposed applicant pool as submitted by Cyndy Kohl, Director of Human Resources, and as recommended by Michael S. Kuhrt, Superintendent of Schools.

# APPLICANTS TO BE APPROVED BY THE BOARD OF EDUCATION November 10, 2020

# **CERTIFIED APPLICANT POOL**

Name	Certification	University	Yrs of Ex	xp Position/Assignment	<b>Previous District</b>
Deeb, Julee	SPED EC-12 Generalist EC-6 Diagnostician EC-12	Austin Peay State University (Bachelors) Wayland Baptist University (Masters)	7	Diagnostician Ed Center Replacing Amy Hunter	Burkburnett ISD

Asterisk indicates Contract Addendum Required. See key below.

\* Enrolled in an Alternative Certification Program

\*\* One-year out-of state Certification

\*\*\*Emergency Permit

\*\*\*\* Non-Renewal Permit

DOI = District of Innovation